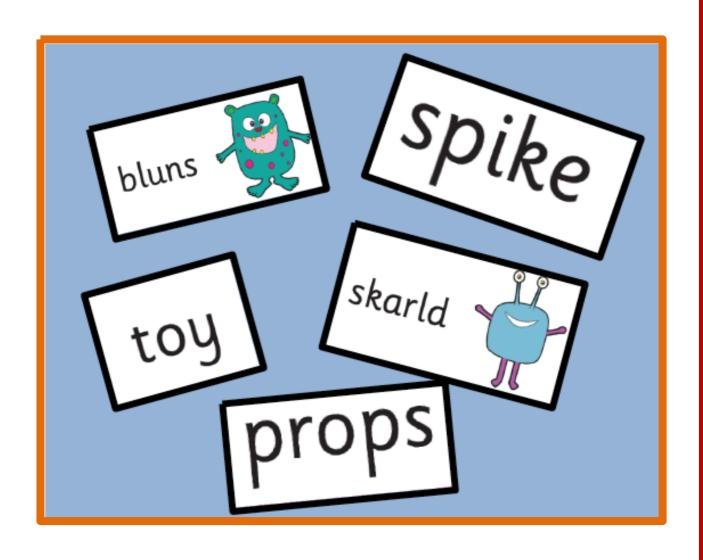
Parent's Guide to the Year 1 Phonic Screening Check



2022





What is the phonics screening check?

The phonics screening check is a short assessment to confirm whether individual children have learnt phonic decoding. The checks consist of **40 words and non-words** that your child will be asked to read one-one with a teacher.

When does it happen?

Schools will be able to administer the check at any time that suits them during the week starting the 6^{th} June 2022

How long does the check take?

Every child is different, but most children take between four and nine minutes to complete the assessment.

What are 'non-words?'

The check will contain a mix of real words and 'nonsense words'. We use 'nonsense words/alien words' when we teach phonics, so your child should be familiar with the concept. 'Nonsense words' are important because 'words' such as 'vap' or 'jound' are new to all children. Children cannot read the nonsense words by using their memory or vocabulary, they have to use their decoding skills. This is a fair way to assess their ability to decode.

What is the pass mark?

The threshold has been 32 words out of 40. The pass mark for 2020 is unknown to teachers and will be revealed after the screening check in June.

What happens if a child does not meet the standard?

The screening check will identify children who have phonic decoding skills below the level expected for the end of Year 1 and who therefore need extra help. Schools will be expected to provide extra help and children will then be able to retake the assessment in Year 2.

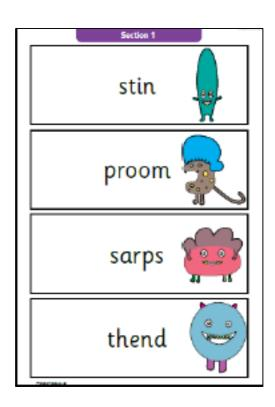
How will the results from the phonics screening check be used?

Schools' results will not be published, although all schools will tell parents their child's results via reports.


What does the test look like?


Sample materials are available on the education.gov.uk website. Below is an example from the 2012 Phonics Screening Test. All papers from 2012 to 2019 are available online.

Nonsense words



Real words





How can I help my child at home?

• Practice the sounds with your child.

Initial sounds

S	a	t	р	i	n	m	d	t	0
9	С	k	u	Ь	f	e	1	h	sh
r	j	V	У	w	th	z	ch	qu	×
ng	nk								

Further sounds and their pronunciation



Try timing your child to see how quickly they can recall all the sounds and try to beat their fastest time!

	ay : m <u>ay</u> I pl <u>ay</u>
	ee: what can you see
	igh: fly h <u>igh</u>
	ow: blow the snow
,	oo: p <u>oo</u> at the z <u>oo</u>
	oo: l <u>oo</u> k at a b <u>oo</u> k
	ar : st <u>ar</u> t the c <u>ar</u>
	or: shut the do <u>or</u>
	air: that's not f <u>air</u>
	ir: wh <u>ir</u> l and tw <u>ir</u> l
,	ou : sh <u>ou</u> t it <u>ou</u> t
	oy: toy for a b <u>oy</u>

Further sounds and their pronunciation

ea: cup of tea

oi: spoil the boy

a-e: make a cake

i-e: nice smile

o-e: phone home

u-e: huge brute

aw: yawn at dawn

are: share and

care

ur: purse for a

n<u>ur</u>se

er: a better letter

ow: br<u>ow</u>n c<u>ow</u>

ai: snail in the rain

oa: goat in a boat

ew: chew the stew

ire: fire fire!

ear: hear with your

ear

ure: sure it's pure?

tion: (celebration)

tious / cious:

(scrumptious /

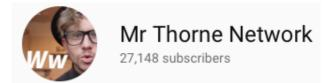
delicious)

e: he me we she be



The websites 'Oxford Owl' and 'Mr Thorne does phonics' on You Tube have audio links you can use to hear the correct pronunciation of the sound, as well as a range of resources.





How can I help my child at home?

• Practice a mix of non-words and real words.







Ask your child to draw 'sound buttons' underneath each sound, to show they can correctly identify each one.

Say all the sounds individually then put the word together.

$$k - igh = kigh$$


$$g - ir - s - t = girst$$

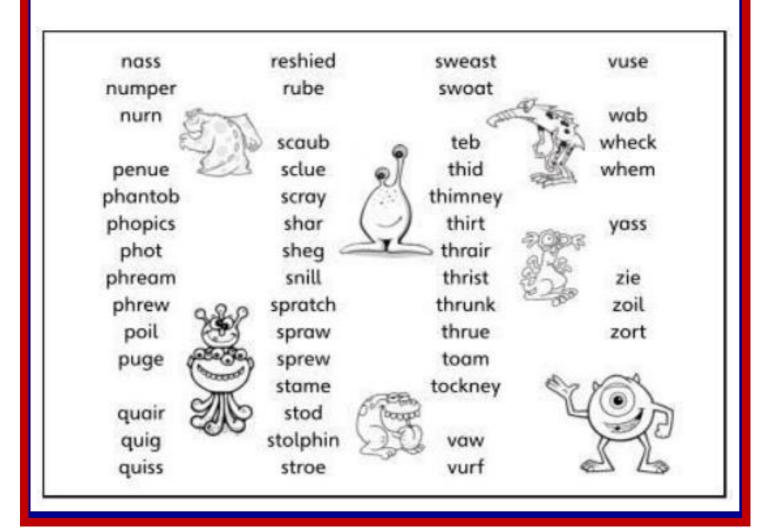


Some real word examples

argue	invite	pursue	sort	
bead	jaunty	queue	sphinx	
chew	ladder	quiet	statue	
drawer	lawn	quit	theft	
escape	main	renew	threw	
evening	moan	repeat	thundering	
fairground	pew	rocker	tie	
flute	pie	rule	trash	
fork	pole	scratch	turning	
golf	prophet	seventh	use	
gran	proud	shelving	value	
handstand	prune	sighting	woe	

Nonsense words/Alien word examples





How can I help my child at home?

Use the Internet and Ipads/Tablets.

There are lots of websites available to help your child with their phonics.

http://www.ictgames.com/literacy.html

http://www.familylearning.org.uk/phonics_games.

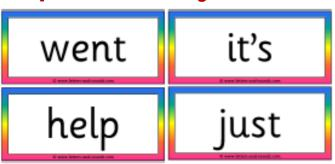
html

http://www.letters-and-sounds.com/

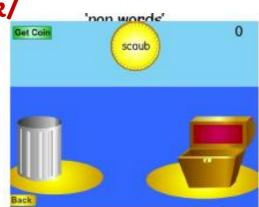
http://phonicsplay.co.uk/

http://www.mrthorne.com/

http://www.oxfordowl.co.uk/



Phonics play has a great reading game called 'Pirate Treasure' and 'Obb and Bob'



<u>Don't forget about your reading books and Bug Club</u>
<u>books.</u> <u>Practicing reading daily automatically helps with</u>
<u>decoding!</u>